

Steel frame colours



Black



Steelgrey

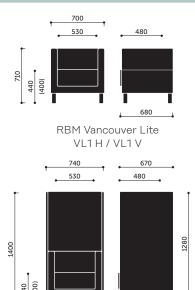
Metalsilver

With firm lines and primary shapes, the RBM Vancouver collection is born to stand out.

The Vancouver Lite collection is comprised of armchairs and sofas, featuring austere cubic forms that blend perfectly with the style of modern spacious offices. Elegant design and careful selection of finishing materials make the RBM Vancouver Lite line appreciated by those with an eye for detail.

Vancouver Lite fits perfect in reception areas, open public office areas and waiting areas. The partition walls provide meetings in silence and privacy.

The collection is completed with a line of modern, round and square-shaped pouffes – RBM Vancouver Oto.



1 RBM Vancouver Lite

VL1 HW / VL1 VW + VL W1




RBM Vancouver Lite

VL2 H / VL2 V


1270

1060

1230




1500

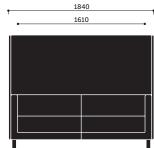


1780

RBM Vancouver Lite VL2,5 H / VL2,5 V







RBM Vancouver Lite VL2 HW / VL2 VW + VL W2

RBM Vancouver Lite VL2,5 HW / VL2,5 VW + VL W2,5

RBM Vancouver Lite VL3 HW / VL3 VW + VL W3

Model	Description of model	Weight
VL1 H	Armchair, legs	23,5 kg
VL1 V	Armchair, sledgebase	27,5 kg
VL2 H	2-seat sofa, legs	32 kg
VL2 V	2-seat sofa, sledgebase	36 kg
VL2,5 H	2,5-seat sofa, legs	36 kg
VL2,5 V	2,5-seat sofa, sledgebase	40 kg
VL3 H	3-seat sofa, legs	42,5 kg
VL3 V	3-seat sofa, sledgebase	46,5 kg
VL1 HW	Armchair, legs to be connected with partition walls	23,5 kg
VL1 VW	Armchair, sledgebase to be connected with partition walls	27,5 kg
VL W1	Set of partition walls to be connected with armchair VL1 HW/VW	18 kg
VL2 HW	2-seat sofa, legs to be connected with partition walls	32 kg
VL2 VW	2-seat sofa, sledgebase to be connected with partition walls	36 kg
VL W2	Set of partition walls to be connected with 2-seater sofa VL2 HW/VW	23,5 kg
VL2,5 HW	2,5-seat sofa, legs to be connected with partition walls	36 kg
VL2,5 VW	2,5-seat sofa, sledgebase to be connected with partition walls	40 kg
VL W2,5	Set of partition walls to be connected with 2,5-seater sofa VL2,5 HW/VW	25 kg
VL3 HW	3-seat sofa, legs to be connected with partition walls	42,5 kg
VL3 VW	3-seat sofa, sledgebase to be connected with partition walls	46,5 kg
VL W3	Set of partition walls to be connected with 3-seater sofa VL3 HW/VW	25,5 kg
VL SW	Wall, width 2340 mm	20 kg

Product specification

- · Armchair with 4 legs or sledgebase
- 2 seat sofa with 4 legs or sledgebase
- 2,5 seat sofa with 4 legs or sledgebase
- 3 seat sofa with 4 legs or sledgebase
- Legs/sledgebase available in Black, Steelgrey or Metalsilver
- Set of partition walls to be connected with model HW/VW armchair and sofas.
- · Separate wall

Accessories/options

- · Felt glides for hard floors, (hard glides for soft floors are standard)
- Model VL V: felt glides added to every model
- Mediaport (electrical outlet and USB port)
- Model VL SW wall available with TV handle
- Model VL SW wall ordered as stand-alone unit to create u-shape set for already purchased armchairs/sofas VL HW/VW
- · Quilting
- Mix of colours from same fabric is possible for set of partition

Standard collection (fabrics/colours) – delivery time from factory within 15 working days Extended collection (fabrics/colours) - delivery time from factory within 25 working days

See RBM price list for further details